ZANEEN®

MAGIQ HOLLOW WALLWASH TRIMLESS

base number

Temperature Options

1.To build a product code in our configurator select the specify button on the base model # product page

2. To build a manual product code on this datasheet choose from the options listed below in blue font and add the suffix to the base model #

GENERAL

Series: Magiq Hollow Wallwash
Brand: Prolicht
Division: Architectural
Mounting Type: Trimless
Mounting Location: Ceiling
Subcategory: Wallwash

Division: Architectural
Mounting Type: Trimless
Mounting Location: Ceiling
Subcategory: Wallwash
PHYSICAL
Shape: Rectangle
Length (mm): 166
Length (in): 6 %16
Width (mm): 35
Width (in): 1 ³ / ₈
Height (mm): 64
Height (in): 2 ½
Ceiling Thickness (mm): 12.5
Ceiling Thickness (in): 1/2
Min. Recessing Depth (mm): 100
Min. Recessing Depth (in): 3 15/16
Light Distribution: Asymmetric
Weight (kg): 0.525
Weight (lbs): 1.16
Holder Finish: WHI / BLK
Fixture Material: Aluminum Die Cast
Cut-out Measurements: 173mm / 6 13/16" x 42mm / 1 5/8"

ELECTRICAL

ELECTRICAL .
Lamp Type: LED (Zhaga Standard)
Input Wattage (W): 19
Total Output Wattage (W): 17.2
Dimming: Tri-Mode (Non-Dimming and Phase Dimming (120Vac only) and 0-10V Dimming)
Driver Included: No
Driver Location: Recessed Housing
Driver Type: Constant Current - Universal
Driver Class: Class 2
Housing: See components
Input Voltage (V): 120 - 277
Constant Current (MA): 700

LED

Number of LEDs: 8

Color Temperature (°K): 2700 / 3000 / 3500 / 4000 Max. Delivered Lumen (lm): 1270 / 1270 / 1513 / 1544 Nominal Lumen (lm): 1492 / 1492 / 1778 / 1814 CRI: >90 CRI Efficiency (%): 82.3 Lamp Life (hrs): 50000 Upon Request: Special Color Temperature

OPTICAL

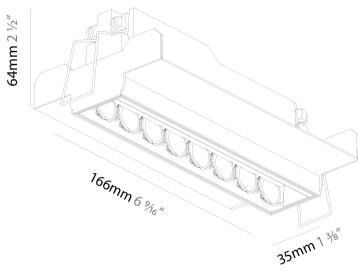
Upon Request: Special Beam Angles

RATINGS AND CERTIFICATIONS

Certified By: CSA Certified to UL and CSA Standards IP rating: IP20

PROJECT TYPE SPECIFIER QUANTITY DATE















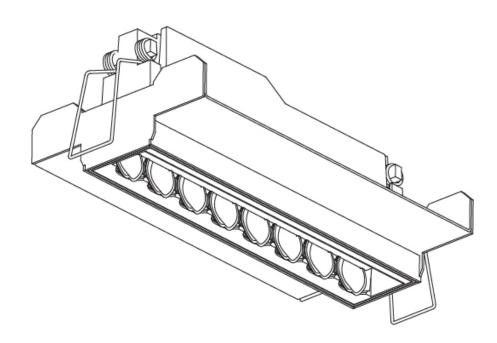




MAGIQ HOLLOW WALLWASH TRIMLESS

A35577-

PROJECT	
ТҮРЕ	
SPECIFIER	
QUANTITY	
DATE	







MAGIQ HOLLOW WALLWASH KORONA TRIMLESS

A35579		-	-
base number	Color	Finish	Finishes (Diamond)

1.To build a product code in our configurator select the specify button on the base model # product page

2. To build a manual product code on this datasheet choose from the options listed below in blue font and add the suffix to the base model #

GENERAL

Q
Series: Magiq Hollow Wallwash
Subseries: Magiq Hollow Wallwash Korona
Brand: Prolicht
Division: Architectural
Mounting Type: Trimless
Mounting Location: Ceiling
Subcategory: Wallwash

Mounting Type: Trimless Mounting Location: Ceiling Subcategory: Wallwash PHYSICAL Shape: Rectangle Length (mm): 166 Length (in): 6 ³/16 Width (mm): 35 Width (in): 1 ³/8 Height (mm): 64 Height (in): 2 ¹/2 Ceiling Thickness (mm): 12.5 Ceiling Thickness (in): 1/2 Min. Recessing Depth (mm): 100 Min. Recessing Depth (in): 3 ¹⁵/16 Light Distribution: Asymmetric Weight (kg): 0.535 Weight (lbs): 1.18 Fixture Finish: SSR / BKV / CWI / CRY / HAB / UFT / ITA / RUA / FTG / MYG / LOD / PUS / FRO / FUP / KIA / POP / BLS / SPG / MEY / GOH / GUM / CHC /	
Subcategory: Wallwash PHYSICAL Shape: Rectangle Length (mm): 166 Length (in): 6 3 / ₁₆ Width (mm): 35 Width (in): 1 3 / ₈ Height (mm): 64 Height (in): 2 1 / ₂ Ceiling Thickness (mm): 12.5 Ceiling Thickness (in): 1/2 Min. Recessing Depth (mm): 100 Min. Recessing Depth (in): 3 15 / ₁₆ Light Distribution: Asymmetric Weight (kg): 0.535 Weight (lbs): 1.18 Fixture Finish: SSR / BKV / CWI / CRY / HAB / UFT / ITA / RUA / FTG / MYG /	
PHYSICAL Shape: Rectangle Length (mm): 166 Length (in): 6 % 16 Width (mm): 35 Width (in): 1 % 16 Height (mm): 64 Height (in): 2 ½ 1/2 Ceiling Thickness (mm): 12.5 Ceiling Thickness (in): 1/2 Min. Recessing Depth (mm): 100 Min. Recessing Depth (in): 3 15/16 Light Distribution: Asymmetric Weight (kg): 0.535 Weight (lbs): 1.18 Fixture Finish: SSR / BKV / CWI / CRY / HAB / UFT / ITA / RUA / FTG / MYG /	
Shape: Rectangle Length (mm): 166 Length (in): 6 $\frac{9}{1_{16}}$ Width (mm): 35 Width (in): 1 $\frac{3}{8}$ Height (mm): 64 Height (in): 2 $\frac{1}{2}$ Ceiling Thickness (mm): 12.5 Ceiling Thickness (in): 1/2 Min. Recessing Depth (mm): 100 Min. Recessing Depth (in): 3 $\frac{15}{1_{16}}$ Light Distribution: Asymmetric Weight (kg): 0.535 Weight (lbs): 1.18 Fixture Finish: SSR / BKV / CWI / CRY / HAB / UFT / ITA / RUA / FTG / MYG /	
Length (mm): 166 Length (in): 6 3 / ₁₆ Width (mm): 35 Width (in): 1 3 / ₈ Height (mm): 64 Height (in): 2 1 / ₂ Ceiling Thickness (mm): 12.5 Ceiling Thickness (in): 1/2 Min. Recessing Depth (mm): 100 Min. Recessing Depth (in): 3 15 / ₁₆ Light Distribution: Asymmetric Weight (kg): 0.535 Weight (lbs): 1.18 Fixture Finish: SSR / BKV / CWI / CRY / HAB / UFT / ITA / RUA / FTG / MYG /	
Length (in): 6 $\frac{9}{16}$ Width (mm): 35 Width (in): 1 $\frac{3}{8}$ Height (mm): 64 Height (in): 2 $\frac{1}{2}$ Ceiling Thickness (mm): 12.5 Ceiling Thickness (in): 1/2 Min. Recessing Depth (mm): 100 Min. Recessing Depth (in): 3 $\frac{15}{16}$ Light Distribution: Asymmetric Weight (kg): 0.535 Weight (lbs): 1.18 Fixture Finish: SSR / BKV / CWI / CRY / HAB / UFT / ITA / RUA / FTG / MYG /	
Width (mm): 35 Width (in): 1 $\frac{3}{8}$ Height (mm): 64 Height (in): 2 $\frac{1}{2}$ Ceiling Thickness (mm): 12.5 Ceiling Thickness (in): 1/2 Min. Recessing Depth (mm): 100 Min. Recessing Depth (in): 3 $\frac{15}{16}$ Light Distribution: Asymmetric Weight (kg): 0.535 Weight (lbs): 1.18 Fixture Finish: SSR / BKV / CWI / CRY / HAB / UFT / ITA / RUA / FTG / MYG /	
Width (in): 1 ½ Height (mm): 64 Height (in): 2 ½ Ceiling Thickness (mm): 12.5 Ceiling Thickness (in): 1/2 Min. Recessing Depth (mm): 100 Min. Recessing Depth (in): 3 ½ Light Distribution: Asymmetric Weight (kg): 0.535 Weight (lbs): 1.18 Fixture Finish: SSR / BKV / CWI / CRY / HAB / UFT / ITA / RUA / FTG / MYG /	
Height (mm): 64 Height (in): 2 ½ Ceiling Thickness (mm): 12.5 Ceiling Thickness (in): 1/2 Min. Recessing Depth (mm): 100 Min. Recessing Depth (in): 3 ½ Light Distribution: Asymmetric Weight (kg): 0.535 Weight (lbs): 1.18 Fixture Finish: SSR / BKV / CWI / CRY / HAB / UFT / ITA / RUA / FTG / MYG /	
Height (in): 2 ½ Ceiling Thickness (mm): 12.5 Ceiling Thickness (in): 1/2 Min. Recessing Depth (mm): 100 Min. Recessing Depth (in): 3 ½ Light Distribution: Asymmetric Weight (kg): 0.535 Weight (lbs): 1.18 Fixture Finish: SSR / BKV / CWI / CRY / HAB / UFT / ITA / RUA / FTG / MYG /	
Ceiling Thickness (mm): 12.5 Ceiling Thickness (in): 1/2 Min. Recessing Depth (mm): 100 Min. Recessing Depth (in): 3 15/16 Light Distribution: Asymmetric Weight (kg): 0.535 Weight (lbs): 1.18 Fixture Finish: SSR / BKV / CWI / CRY / HAB / UFT / ITA / RUA / FTG / MYG /	
Ceiling Thickness (in): 1/2 Min. Recessing Depth (mm): 100 Min. Recessing Depth (in): 3 15/16 Light Distribution: Asymmetric Weight (kg): 0.535 Weight (lbs): 1.18 Fixture Finish: SSR / BKV / CWI / CRY / HAB / UFT / ITA / RUA / FTG / MYG /	
Min. Recessing Depth (mm): 100 Min. Recessing Depth (in): 3 15/16 Light Distribution: Asymmetric Weight (kg): 0.535 Weight (lbs): 1.18 Fixture Finish: SSR / BKV / CWI / CRY / HAB / UFT / ITA / RUA / FTG / MYG /	
Min. Recessing Depth (in): 3 ¹⁵ / ₁₆ Light Distribution: Asymmetric Weight (kg): 0.535 Weight (lbs): 1.18 Fixture Finish: SSR / BKV / CWI / CRY / HAB / UFT / ITA / RUA / FTG / MYG /	
Light Distribution: Asymmetric Weight (kg): 0.535 Weight (lbs): 1.18 Fixture Finish: SSR / BKV / CWI / CRY / HAB / UFT / ITA / RUA / FTG / MYG /	
Weight (kg): 0.535 Weight (lbs): 1.18 Fixture Finish: SSR / BKV / CWI / CRY / HAB / UFT / ITA / RUA / FTG / MYG /	
Weight (lbs): 1.18 Fixture Finish: SSR / BKV / CWI / CRY / HAB / UFT / ITA / RUA / FTG / MYG /	
Fixture Finish: SSR / BKV / CWI / CRY / HAB / UFT / ITA / RUA / FTG / MYG /	
COM / ABZ / JAG / OBR / MOS / ROR	

Cut-out Measurements: 173mm / 6 13/16" x 42mm / 1 5/8"

Holder Finish: WHI / BLK Fixture Material: Aluminum Die Cast

Lamp Type: LED (Zhaga Standard) Input Wattage (W): 19 Total Output Wattage (W): 17.2 Dimming: Tri-Mode (Non-Dimming and Phase Dimming (120Vac only) and 0-10V Dimming) Driver Included: No Driver Location: Recessed Housing Driver Type: Constant Current - Universal Driver Class: Class 2 Housing: See components Input Voltage (V): 120 - 277 Constant Current (MA): 700


Number of LEDs: 8 Color Temperature (°K): 2700 / 3000 / 3500 / 4000 Max. Delivered Lumen (lm): 1270 / 1270 / 1513 / 1544 Nominal Lumen (lm): 1492 / 1492 / 1778 / 1814 Lamp Life (hrs): 50000 Upon Request: Special Color Temperature

Upon Request: Special Beam Angles

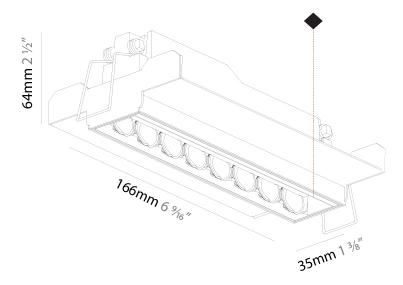
RATINGS AND CERTIFICATIONS

Certified By: CSA Certified to UL and CSA Standards

19 rating: 1820. © 2024, T 1800-388-3382, F 416-247-9319, www.zaneen.com



















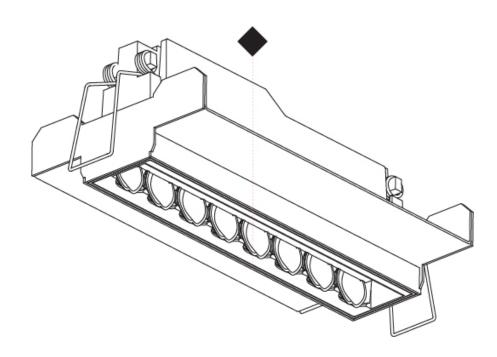




MAGIQ HOLLOW WALLWASH KORONA TRIMLESS

A35579-

PROJECT		
ГҮРЕ		
SPECIFIER		
QUANTITY		
DATE		







MAGIQ HOLLOW WALLWASH

COLOR FINISH CHART

P	PROJECT		
T	TYPE		
S	SPECIFIER		
Ç	QUANTITY		
0	DATE		

Fixture Finish



Holder Finish









MAGIQ HOLLOW WALLWASH

LEGEND

					T
<u></u>	floor-mounted	¥	pivotable	⊛	special LED (upon request) RGB, RGBW, tunable, gold+, meat+, art+, fashion+
7	wall and ceiling: recessed and surface mounted	S	rotating	0	warm dim / natural dimming LED
\uparrow	ceiling-mounted and wall-mounted	℀	illuminate tilted	0	rechargeable battery powered
\rightarrow	wall-mounted	I	color of suspension cable		fixture with natural vivid LED (upon request)
Y	omni-directional light distribution	↓	length of suspension cable	CRI	color rendering index
À	direct light distribution	Δ	reflector degree selection	(K)	color temperature
	direct/indirect light distribution	s s	super spot	(LM)	lumen (luminous flux)
M	indirect light distribution	*	lens	₩	efficacy (lumens per watt)
	asymmetric light distribution	8	lens pack	UGR	Unified Glare Rating (UGR) range from 5-40
$\overline{\Lambda}$	aura light distribution	0	shine ring	*	marine grade (AISI 316 stainless steel)
R	round wall or ceiling cut-out	\odot	integrated shine ring with diffuser	30	walk on
\Box	square wall or ceiling cut-out	Ċ	free individual colors 01-29	②	drive on
4	the supplied jig specifies the cutout dimensions	C	individual colors: 00 (free of charge), 01-25 (extra charge)	DSC	Dark Sky Compliance
d ←,+	minimum distance (meters) lamp - object	♦	luminaire part to be colored (F1)	Ġ	Americans with Disabilities Act (less than 4" off the wall located between 27"-84" from floor)
\pm	recessed depth	lack	luminaire part to be colored (F2)		lamp protected against explosion
<u></u>	ceiling thickness in mm		luminaire part to be colored (F3)	4	blown glass using traditional methods by master glass blower
1	ceiling thickness selection		luminaire part to be colored (F4)	● ®	acoustic material
	dimmable DP (phase), DV (0-10V), DD (dali), DS (step-dim)	•	luminaire part to be colored (F5)		protection class I, protection insulation
C. CO	included or excluded LED driver/transformer/ control gear		color of 3-circuit adaptor		protection class II, protection insulation
8	separately switchable	\odot	indirect diffuser	. (1)	ETL Certified to UL and CSA Standards
•	sensor	0	direct diffuser	շ (Մ) սո	UL Certified to UL and CSA Standards
	remote control	(1)	ball-proof (upon request)	(II)	CSA Certified to UL and CSA Standards
9	available upon request	0	accessory	(Z)	Certified for North American Standards

IP RATING

IP20	protected against ingress of solid bodies greater than 12.5mm (finger)
IP33	protected against ingress of solid bodies greater than 2.5mm protected against sprays of water up to 60 degrees from the vertical (rain)
IP40	protected against ingress of solid bodies greater than 1mm (wire) no protection against the ingress of moisture
IP43	protected against ingress of solid bodies greater than 1mm (wire) protected against sprays of water up to 60 degrees from the vertical (rain)
IP44	protected against ingress of solid bodies greater than 1mm (wire) protected against water splashed from all directions
IP54	protected against limited ingress of dust (wet rooms/covered outdoor areas) protected against water splashed from all directions
IP65	protected against ingress of dust protected against jets of water
IP66	protected against ingress of dust protected against powerful jets of water or heavy seas
IP67	protected against ingress of dust protected against immersion of water between 15cm - 1m for 30 minutes
IP68	protected against ingress of dust protected against immersion of water under pressure for long periods

IK RATING

above the surface)

\sim	above the samee)
IK03	protected against 0.35 joules impact (equivalent to 0.25kg mass dropped from 140mm above the surface)
IK04	protected against 0.5 joules impact (equivalent to 0.25kg mass dropped from 200mm above the surface)
IK05	protected against 0.7 joules impact (equivalent to 0.25kg mass dropped from 280mm above the surface)
IKO6	protected against 1 joules impact (equivalent to 0.25kg mass dropped from 400mm above the surface)
IK07	protected against 2 joules impact (equivalent to 0.5kg mass dropped from 400mm above the surface) $$
IK08	protected against 5 joules impact (equivalent to 1.7kg mass dropped from 300mm above the surface)
IK09	protected against 10 joules impact (equivalent to 5.0kg mass dropped from 200mm above the surface)

protected against 20 joules impact (equivalent to 5.0kg mass dropped from 400mm above the surface)

protected against 0.14 joules impact (equivalent to 0.25kg mass dropped from 56mm

protected against 0.2 joules impact (equivalent to 0.25kg mass dropped from 80mm above the surface)